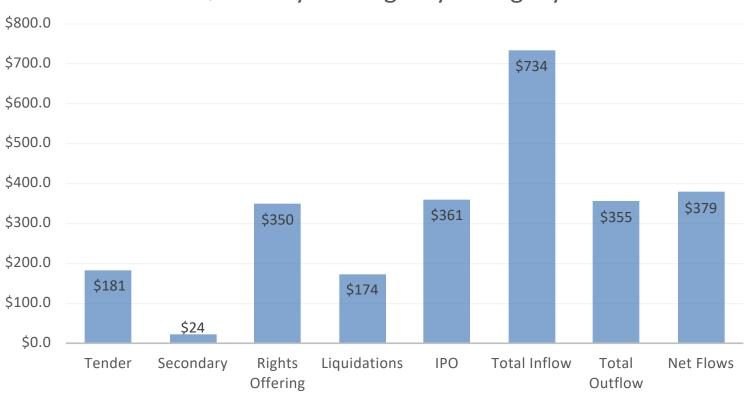




9/30/16 to 9/30/18

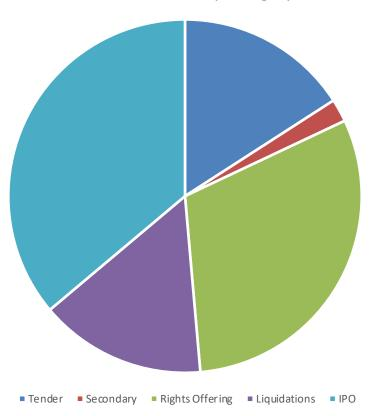
## Quarterly Average By Category



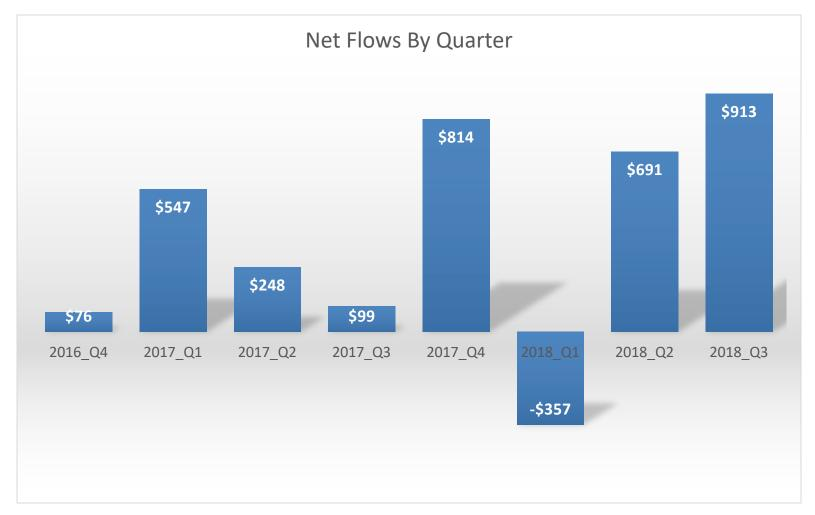


# Closed-End Fund Flows 9/30/16 to 9/30/18

#### Portion of Flows By Category









## Closed-End Fund Flows 9/30/16 to 9/30/18

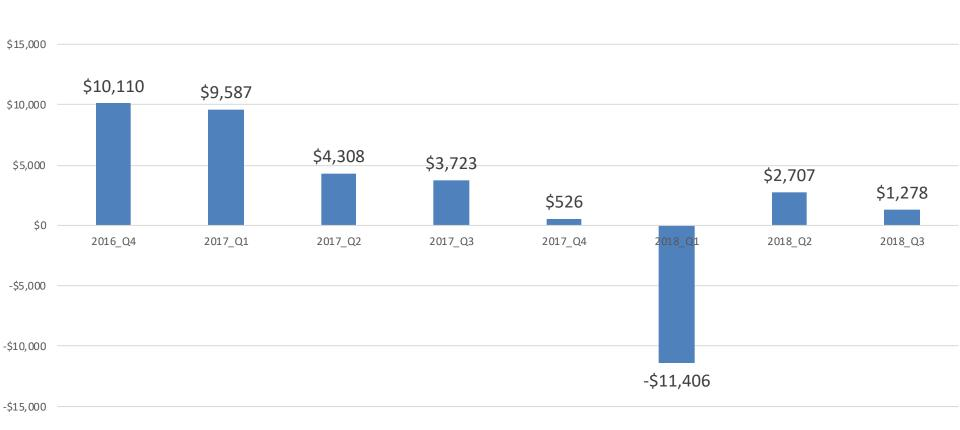
## CEF (NON BDC) MARKET CAP (\$B)





9/30/16 to 9/30/18

CEF (Non BDC) Net Flows (\$M)



# **Disclosures**

CEFData.com makes data for the universe of closed-end funds (CEFs) and business development companies (BDCs) available to its users. This material is not intended to be relied upon as investment advice or recommendations, does not constitute a solicitation to buy or sell securities and should not be considered specific legal, investment or tax advice. This site does not list all the risks associated with each fund. Investors should contact a fund's sponsor for fund-specific risk information and/or contact a financial advisor before investing.

The following information applies to closed-end funds and business development companies in general: Fund shares are not guaranteed or endorsed by any bank or other insured depository institution, and are not federally insured by the Federal Deposit Insurance Corporation (FDIC). Shares of closed-end funds (CEFs) and business development companies (BDCs) are subject to investment risks, including the possible loss of principal invested. There can be no assurance that fund objectives will be achieved. Closed-end funds and business development companies frequently trade at a discount to their net asset value. NAV returns are net of fund expenses, and assume reinvestment of distributions. This material is presented for informational purposes only. Under no circumstances is it to be considered an offer to sell, or a solicitation to buy any investment referred to on this page. While the information contained herein is from sources believed reliable, we do not represent that it is accurate or complete and it should not be relied upon as such. Past performance is not necessarily indicative of future results. All investments involve risk including the loss of principal. Returns are presented gross of investment management fees and other appropriate fees (i.e. commissions, custodial fees, etc.).

© Closed-End Fund Advisors Inc.(CEFadvisors) and CEFdata.com 2016. All rights reserved. Any copying, republication or redistribution of CEFadvisors, CEFdata.com, content, including by caching, framing or similar means, is expressly prohibited without the prior written consent of CEFAdvisors. CEFAdvisors shall not be liable for any errors or delays in the content, or for any actions taken in reliance thereon.

Source: CEFdata.com / Closed-End Fund Advisors
John Cole Scott – JCS@CEFadvisors.com
www.cefadvisors.com / www.cefdata.com / (800) 356-3508

